Delta Electronics (Thailand) PCL. Q3'13 Press Announcement

November 7, 2013





Agenda

Time	Topics	Presenter
10:45	Registration	
11:00	Welcome Speech	Mr. Anusorn Muttaraid Director
11:05	Business Outlook	Mr. Henry Shieh President
11:15	Financial Highlight	Mr. Beau Yu Chief Financial Officer
11:25	Q&A	Ms. Kulwadee Kawayawong Investor Relations
11:45	Meeting adjourn	



Delta Confidential



Business Outlook

Market outlook

- a. Delta India's demands across most products remain strong.
- b. Solar inverter business is still very slow in Europe and Australia.
- c. LTE(4G) adoption and cloud computing have contributed to healthy demand for Telecom and data center power supplies. Expect the same in Q4 '13 outlook.
- d. Local demand for Wind Power converters in India is emerging.

Operations

- a. Increasing investment in manufacturing process automation to mitigate rising wage concern for the long term.
- b. Allocate more resources in developing SEA market on solution/project businesses like data center power solution, factory automation solution, MRT/BTS control room power management and Medium Voltage Motor Drive applications.
- c. Delta Thailand won the Energy Award 2013 in Energy Management Team category. The award is presented by the Ministry of Energy.

Corporate Social ResponsibilityOverall

Vichai Saksuriya November 7, 2013



Message from the Board of Directors







Thailand Energy Award 2013

Energy Management Team Category

September 18, 2013





Mr. Vichai Saksuriya, Operations Vice President, received the Thailand Energy Award 2013 for Outstanding Personnel in Energy under the "Energy Management Team Category". Prime Minister, H.E. Yingluck Shinawatra presided over the awards presentation ceremony on Wednesday, 18th September 2013 at Santi Maitree Building, Government House.

Thailand Energy Award 2013

Energy Management Team Category

September 18, 2013





GHG Certificate 2013

Climate Change & Global Warming



GHG Certificate 2013

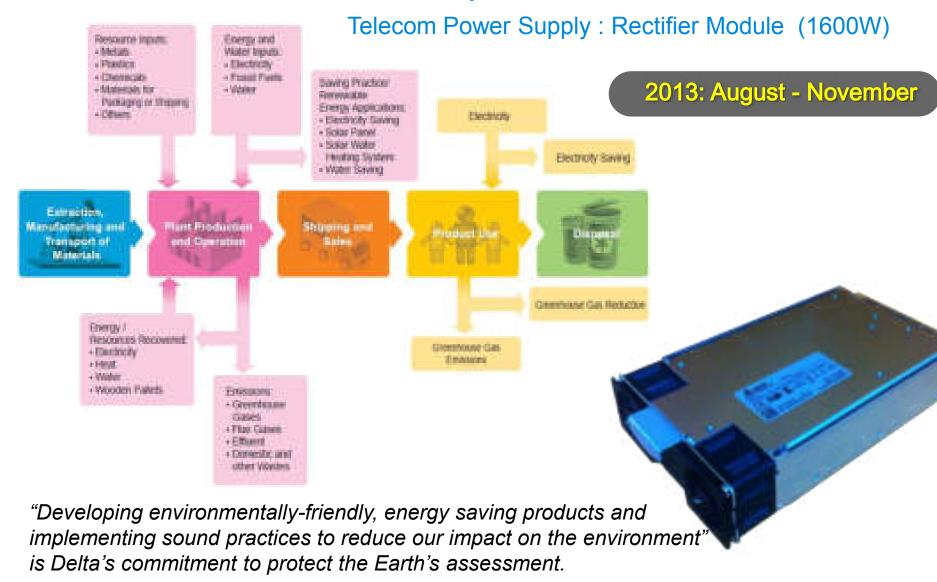
Climate Change & Global Warming

October 24, 2013





Carbon Footprint Product Certified:





Process Improvement

















































Energy

Recycling

System









Solar Power System

Green
Product
& Process



Lighting System

LED Lighting (T8)



LED Lighting (E27)




Fluorescent T5



High bay & Street Light



Super Conductor



323,630 kWh

Energy Saving (2013)

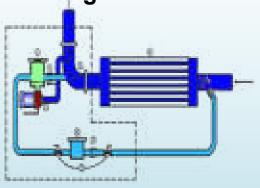


Cooling System

Air Condition (Water Type)



Chiller - Ball Cleaning



VFD Controller



PLC Temperature Controller AHU Upgrade






614,159 kWh Energy Saving (2013)





Air Compressor System

Solenoid Control (Air Supply)



Air Compressor



Pressure Control



529,000 kWh Energy Saving (2013)



Process Improvement

HMI DOP-8







AC Motor Drive VFD-L

Exhaust Insulation



AC Motor Drive C200



Program Controller



Temperature Controller DT

Reflow Insulation





After

583,004 kWh Energy Saving (2013)

Before



Energy Recycling System

Energy Recycling System (Burn-in Testing)











1,842,526 kWhEnergy Saving (2013)



Green Operation Solar Power System

Solar Power System











6,079 kWh
Energy Saving (2013)



Green Operation Other

Lighting Break



Garden Springer



Water Saving Devices



Urinal Water Free





134,532 M³Water Saving (2013)



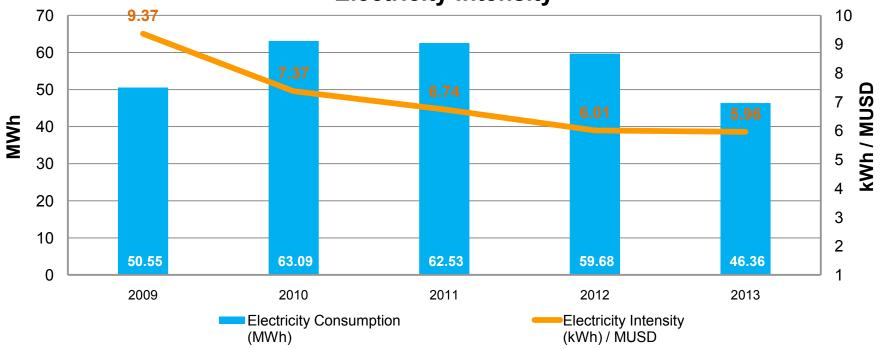
Goal and Achievement

Set up 2009 as Base year to reduce 50% Electricity Intensity (EI) within 5 years (13% per year approximately) [Electricity Intensity = 10K Kwh / MUSD]

■ Target 2013: Reduce 34.15% El (compare to Base year)

Actual 2013: Reduce 36.24% El (September 2013)

Electricity Intensity



Hana Semiconductor

Green Knowledge Exchange Partner

February 1, 2013





We organize events such as workshops for green-collar architects, design of solar energy buildings, and guided tours of green buildings & operations to provide a wider audience with a better understanding of the positive environmental effects of green buildings & operations. We hope that our good example will popularize green building & operation concepts.

Auto Alliance (Ford & Mazda)

Green Knowledge Exchange Partner

February 18, 2013







We organize events such as workshops for green-collar architects, design of solar energy buildings, and guided tours of green buildings & operations to provide a wider audience with a better understanding of the positive environmental effects of green buildings & operations. We hope that our good example will popularize green building & operation concepts.

Chengteh Chinaware

Green Knowledge Exchange Partner

September 13, 2013











We organize events such as workshops for green-collar architects, design of solar energy buildings, and guided tours of green buildings & operations to provide a wider audience with a better understanding of the positive environmental effects of green buildings & operations. We hope that our good example will popularize green building & operation concepts.

King Mongkut's University

Green Knowledge Exchange Partner

August 28, 2013



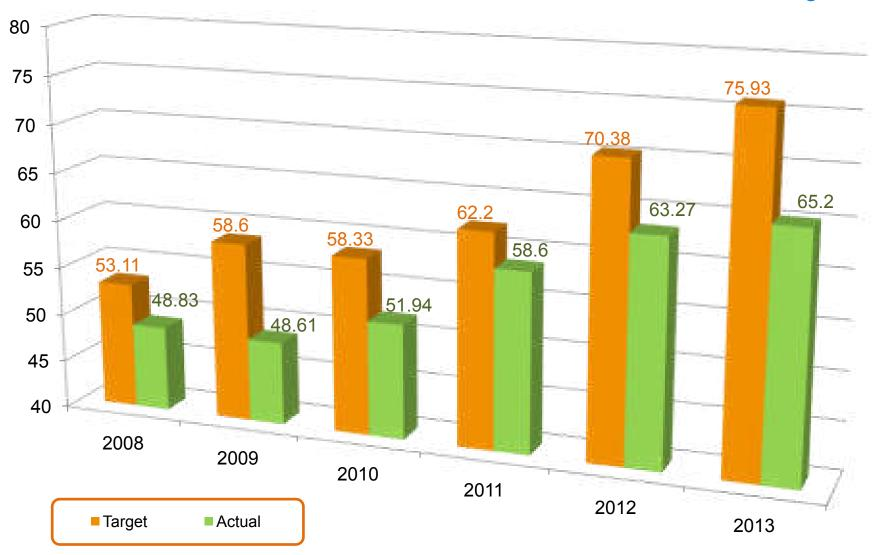
Productivity Improvement Overall

Vichai Saksuriya November 7, 2013



Production Amount per Man-hour

Overall 6 Years Progress



Annual Average Target = 20% improvement (from Base Average of last month)

Technology Improvement

Reengineering "Cell-Line" to "Flexible Manufacturing System"



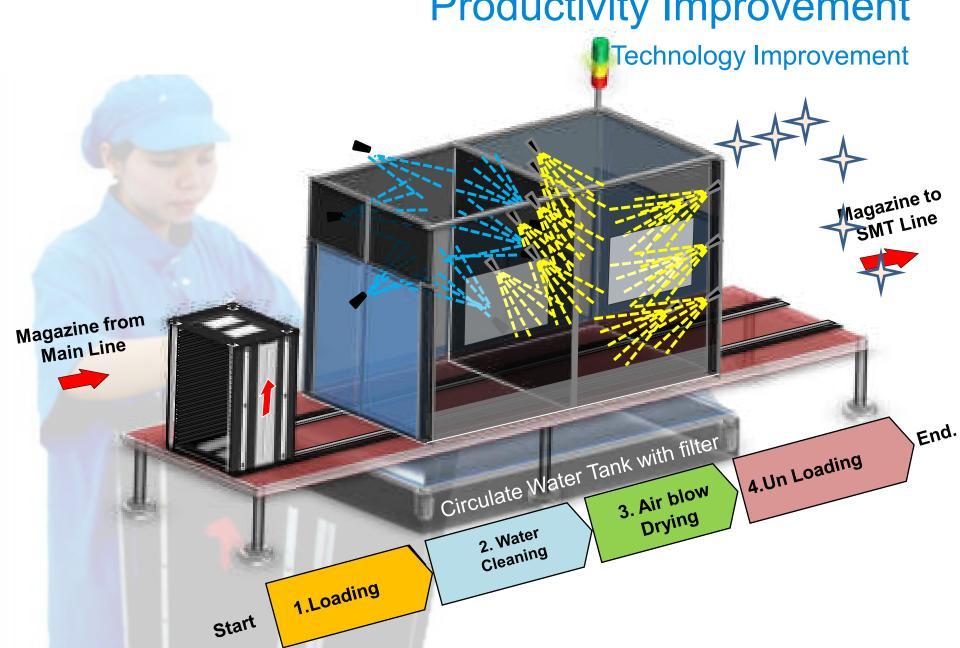
Cell Production



<u>Flexible Manufacturing System</u> (FMS)

Technology Improvement





Technology Improvement

Effectively reduce WIP

on Shop floor.



Auto Fasten Screw Robotic screw-driving for multi-screws assembly.



Autonomation

model.

Design testing machine for all

Toward AEC

Enhance ISO Management Systems







Q3'13 Financial Highlights – 1 Income Statement

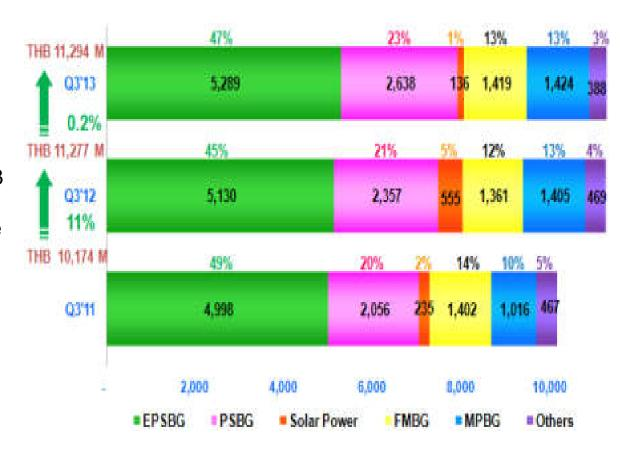
Sales revenues:

Total was THB 11.3 billion, increased 0.2%

from storage

✓ EPSBG sales was THB 5.3 billion, increased 3%- CNBU demand increase

✓ PSBG sales was THB 2.6 billion, increased 12%
 - TPS was THB 1.9 billion , major grew in EMEA and India



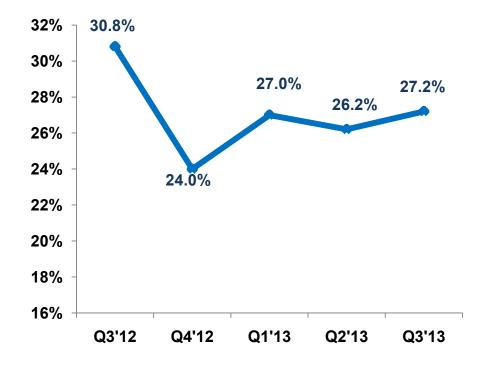
Delta Confidential



Q3'13 Financial Highlights – 2

Gross Profit:

✓ Total was THB 3.1 billion or 27.2 % of revenue, lower GP when compare with the same period last year, mainly due to release of stock provision THB 175 M in Q3'12 for Solar inverter



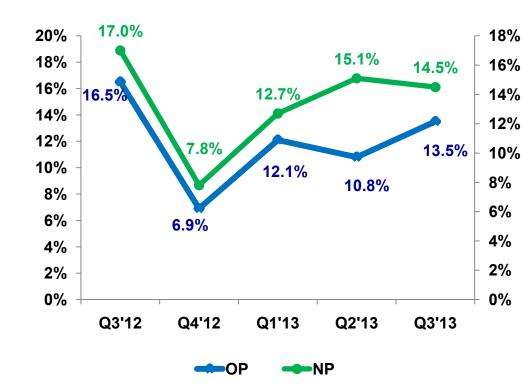


Q3'13 Financial Highlights – 3

Operating Profit and Net Profit:

Net Profit: Total was THB 1.6 billion or 14.5% of revenue, decreased 15%

✓ FX gain THB 101 M , mainly due to THB depreciated against USD





2013 Financial Highlight – Key Financial ratio

Item	Unit	2004	2005	2006	2007	2008	2009	2010	2011	2012	YT3Q 2013
Revenue	THB,B	48.34	43.91	43.55	33.77	32.85	27.00	35.73	38.43	40.78	30.50
GP	%	15.6%	18.8%	18.6%	22.3%	24.3%	26.2%	26.7%	23.5%	26.5%	26.8%
ОР	%	3.5%	4.9%	5.2%	8.9%	9.2%	9.1%	11.2%	6.7%	10.3%	12.2%
NP	%	2.5%	5.2%	4.5%	9.3%	8.6%	8.1%	11.7%	7.5%	10.7%	14.2%
D/E ratio	Times	1.10	0.83	0.80	0.65	0.60	0.53	0.53	0.51	0.47	0.48
Quick ratio	Times	1.63	1.70	1.45	1.77	1.73	1.97	1.67	1.84	2.12	2.19

Quick ratio: Cash +Invest +Trade AR+ Amt due fm related party/ Curr .Liab

Delta Confidential 38



Financial Highlights 2013

 Consolidated financials are based on International Accounting Standard No.27

 Consolidated numbers are reviewed by CPA (Ernst & Young)



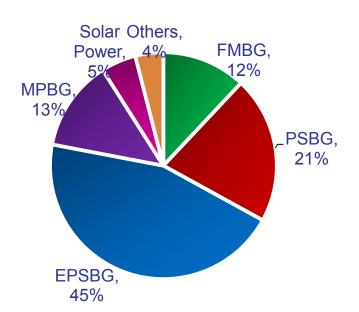
Revenues

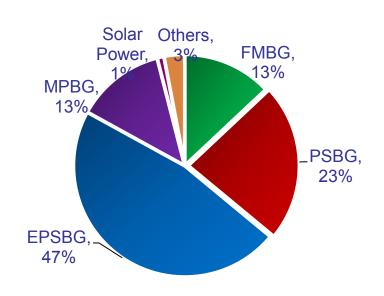




Revenue Contribution (Q3'12 VS Q3'13)

Q3'12 Q3'13







Revenues by Product (Q3'12 VS Q3'13)

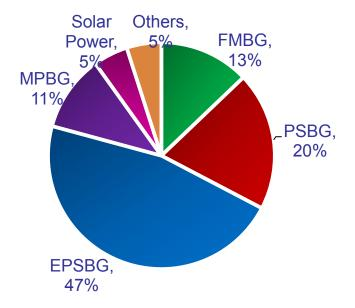
Unit: THB Million

	Q3'12	Q3'13	Change
EPSBG	5,130	5,289	3%
PSBG	2,357	2,638	12%
FMBG	1,361	1,419	4%
MPBG	1,405	1,424	1%
Solar Power	555	136	-75%
Others	469	388	-17%
Total	11,277	11,294	0.2%

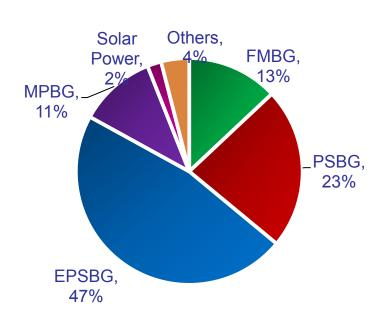


Revenue Contribution (YT3Q'12 VS YT3Q'13)

YT3Q'12



YT3Q'13





Revenues by Product (YT3Q'12 VS YT3Q'13)

Unit: THB Million

	YT3Q'12	YT3Q'13	Change
EPSBG	14,219	14,473	2%
PSBG	6,040	6,855	14%
FMBG	3,864	3,887	0.6%
MPBG	3,473	3,359	-3%
Solar Power	1,380	593	-57%
Others	1,377	1,332	-3%
Total	30,359	30,499	0.5%

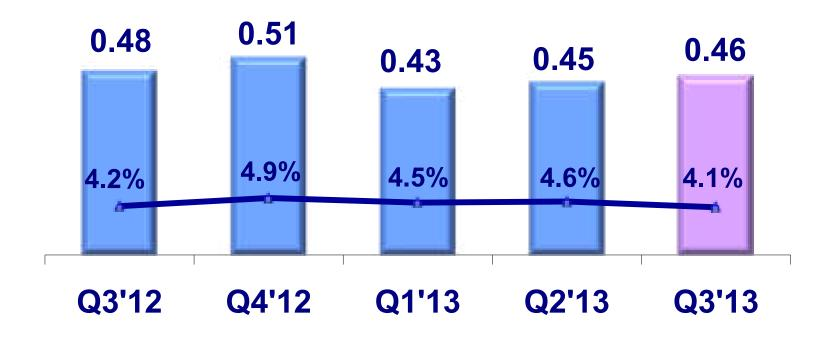


Gross Profit





R&D Expense





SG&A Expense





Operating Expenses





Operating Profit





Net Income After tax





Consolidated Balance Sheets

Unit: THB Million

	30 Sep 13	31 Dec 12
Cash and Cash equiv & Short term Invest	13,697	12,782
Accounts receivable , net	8,142	7,027
Inventory	5,994	5,466
Other Cur .Assets	1,032	852
Long-term equity investments	1	412
Fixed assets	4,628	4,984
Other assets	1,701	1,552
Total assets	35,195	33,075

	30 Sep 13	31 Dec 12
Short-term loans	463	661
Accounts payable	9,059	8,144
Dividend payable		
Other Cur. Liab	433	560
Non-Cur Liab	1,381	1,213
Total liabilities	11,336	10,578
Total Equities	23,859	22,497
Total liabilities and Shareholder's equity	35,195	33,075

Delta Confidential 51

ขอบคุณ Thank you for your participation

To learn more about Delta, please visit www.deltathailand.com

